
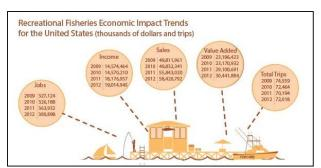


Messaging with local elected officials?











Elected officials will ask:

- What's the economic impact of:
 - Oyster Industry
 - Blue Crab
 - Commercial Fish
 - Charter Boat
 - Tourism



Figure out some way of answering the question ???????





CAUTION

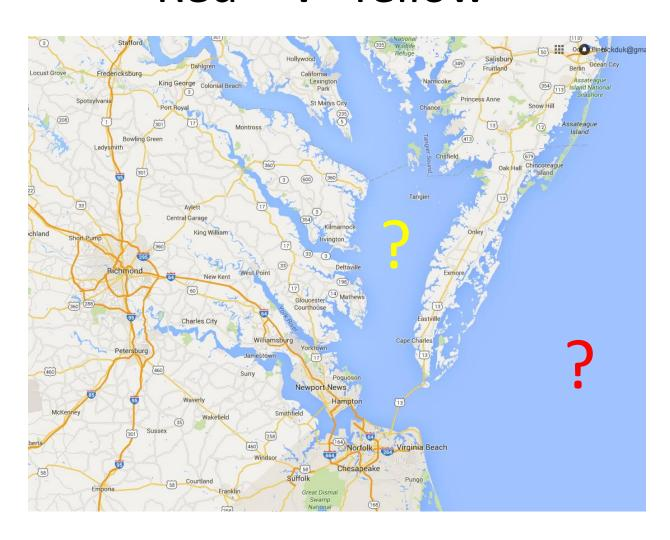
Conspiracy Theory
Ahead



Then we stumbled on this? Bonus: County Level Data!



Geography Lesson? Red – V- Yellow



Ocean Jobs Snapshot

unswick County, North Carolina

Ocean Jobs - A Healthy Economy

agriculture

coincide w national pr

In 2012, ocean related businesses provided 11.5% of the total jobs in Brunswick County. This represents a 8% increase in ocean jobs since 2005. Nationwide, ocean jobs

represent agricultur

Ocean Jo Comparir County's

the state a

shows ho

concerns

coincide \

national r

Ocean Jobs Snapshot

Brunswick County ocean jobs account for

3,219 amployage

\$56m in wadee

\$111m

COASTAL COUNTY SNAPSHOTS www.coast.noaa.gov/snapshots/

County, South Carolina

Ocean Jobs = A Healthy Economy

In 2012, ocean-related businesses provided 1.5% of the total jobs in increase Ocean Jobs Snapshot represent

Colleton County ocean jobs account for

COASTAL COUNTY SNAPSHOTS www.coast.noaa.gov/snapshots/

ounty, North Carolina

Ocean Jobs = A Healthy Economy

Comparing In 2012, ocean-related businesses provided 8% of the total County's o jobs in Pender County. This represents a 13% increase in the state at ocean jobs since 2005. Nationwide, ocean jobs represent shows how double the number of jobs supported by agriculture. concerns n

Pender County ocean jobs account for

764 employees

\$10m in wages

in 2012

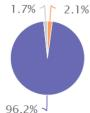
\$20m

in goods & services

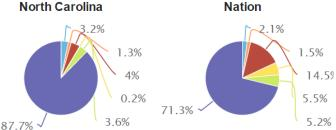
Ocean Jobs by Sector

Comparing Pender County's ocean sectors to the state and nation shows how local concerns may or may not coincide with state and national priorities.





North Carolina



Culturally matched the message to the audience

Minimized some discrediting of facts



COASTAL COUNTY SNAPSHOTS

www.coast.noaa.gov/snapshots/

Gloucester County, Virginia

Maritime Jobs = A Healthy Economy

In 2012, maritime-related businesses provided 11.4% of the total jobs in Gloucester County. This represents a 76% increase in maritime jobs since 2005. Nationwide, maritime jobs represent double the number of jobs supported by agriculture.

Gloucester County maritime jobs account for

1.085

employees

\$16m

in wages

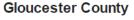
in goods & services

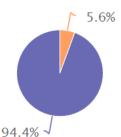
\$31m

in 2012

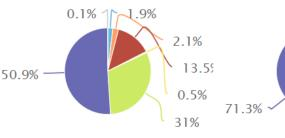
Maritime Jobs by Sector

Comparing Gloucester
County's maritime sectors
to the state and nation
shows how local
concerns may or may not
coincide with state and
national priorities.





Virginia



Nation

